

Rural Electrification through Small Hydro Power in China

CUI Zhenhua

Hangzhou Regional(Asia & Pacific) Center for Small Hydropower
National Research Institute for Rural Electrification of MWR

Accra, Ghana, 2 Nov 2012

China's First Hydropower Station, 1912



SHI LONG BA hydropower station

Turbine



Imported from Germany

CONTENT

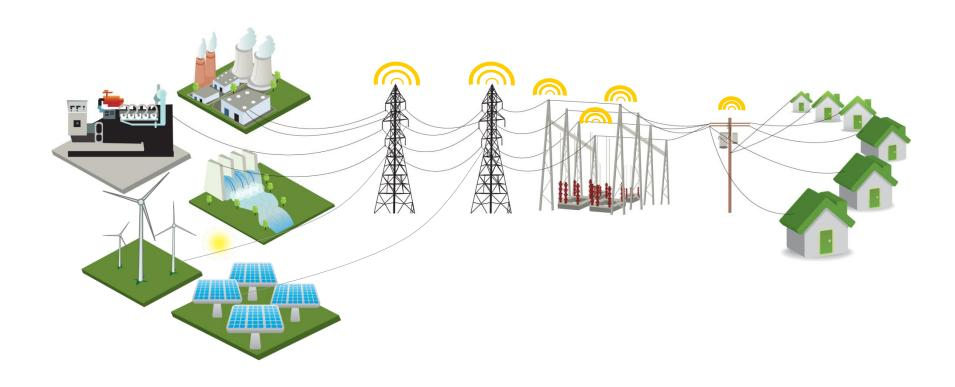
1

Historical Processes

- 2 Small Hydro &Rural Electrification
- 3 Rural Electrification through SHP & Rural Dev.

Historical Processes

Power system

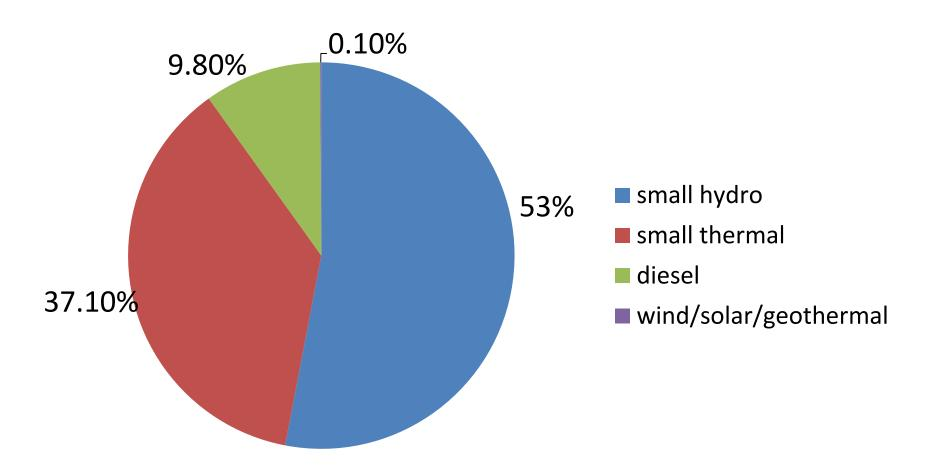


Definition of small hydro

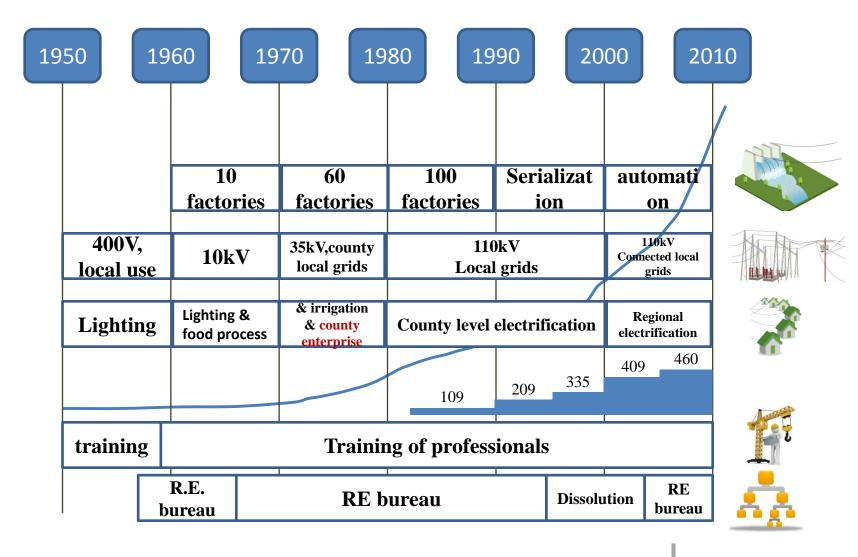
Period	Def. by size(MW)
1950s	< 0.5
1960s	< 3.0
1970s	< 12.0
1980-90s	< 25.0
2000- 2012	< 50.0



Structure of Electricity Supply (county-level and below) --- 1993

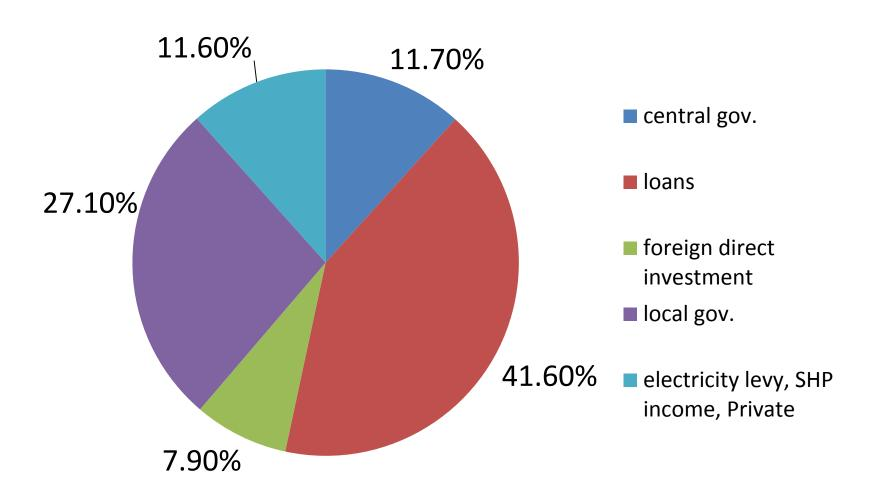


Historical Processes





Sources of investment in small hydropower (millions of RMB) (1996-2003)

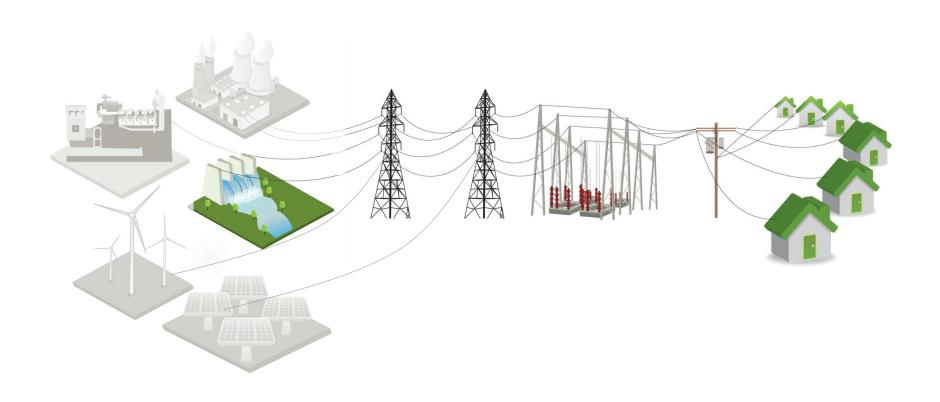


6. Rate of access to electricity

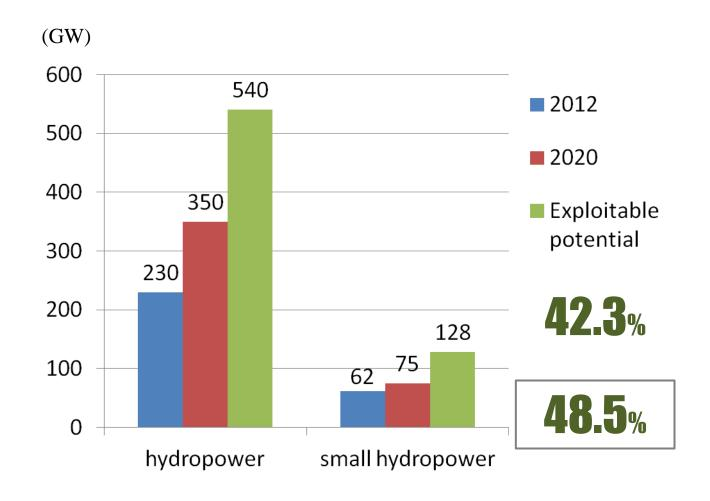
Stage	Period	Key features	Access to electricity	
Ι	1949-1978	Slow by steady Dev.	63.28	
II	1979-1998	Rapid expansion & large scale Dev.	98.94	
III	1998-2011	Consolidation and upgrading	99.61	
	- 2015	5 million people left	100	

Small Hydro & Rural Electrification

Why Small Hydro for R.E. in China?



Resources



Distribution- decentralized dev.



Sites: river Rural areas

Local government (county) responsible for SHP development.

Serialization

- Small hydro turbines have a total of 26 models in series, 83 kinds of products, applicable in the head range of 2 ~ 1000 meters.
- Auxiliaries including governor, exciter, valve, control panel and automatic components etc. all being produced in China.



- Completely done in manufacturer, trucked to the site
- Less Time and Cost on site

Import

10 factories

serialization

Comprehensive utilization

Dam /Reservoir	Diversion Type /without reservoir
Water supply	low unit cost
Flood control	little relocated people
Irrigation	small engineering quantity

Why Small Hydro?

- Technology perspective
 - Resources
 - Distribution
 - -Serialization
 - Comprehensive utilization

Challenges

Challenges	Solutions	
capital	Serialization	
investment	Various raised fund	
seasonal variation	Local Grids; connected with large grids	
	Water-thermal/wind/polar	
Project- Specific	Training	
	Serialization	

New challenges for China

Management





Renovation





Certification







Security

Efficiency

Environment

3

Rural Electrification through SHP & Rural Dev.

Benefits of R.E. through SHP

- Access to electricity;
- Agriculture;
- Comprehensive utilization of water resources;
- Medium and small river improvement;
- Rural economic development;
- Employment;
- Health;

Internal Demand

Year	Installed capacity at end of year (MW)	Average annual growth rate	Electricity consumption in the year (kWh)	Average annual growth rate
1950	3.6		0.02	
1979	6380	29.38%	59.28	31.74%
1998	44150	10.72%	495.50	11.82%
2002	51680	4.02%	721.20	9.48%
1950- 2002		20.19%		22.36%

County enterprise

Program of rural hydropower electrification county

- 90% of the rural households have access to electricity.
- On average, per capita electricity consumption is around 200 kWh.

109 209 335

- 98%
- 500 kWh.

409 460

Favorable policies for SHP-RE

- "the one who invests owns and operates"
- "revenue from electricity for development of electricity";
- a preferential rate of value added tax rate of 6% instead of the normal 17%;
- the connection of small local grids to larger grids.
- Policies designed to protect electricity supply areas for small hydropower

CONCLUSIONS

- Put it under the time axis
- Put it under the rural electrification
- Put it under the rural development

It is small hydropower in China.



Thank You!

Mr. CUI Zhenhua

Email: zhcui@hrcshp.org

Hangzhou Regional(Asia & Pacific) Center for Small Hydropower